

#### **Oral Health: Dental Insurance**

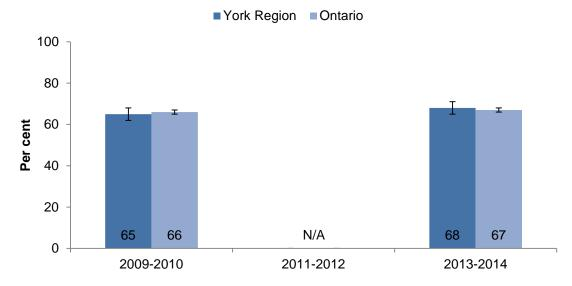
<u>Indicator</u>: Proportion of residents (12+ years) who have dental insurance that covers all or part of your dental expenses.

<u>Data Source</u>: Canadian Community Health Survey (CCHS)

#### **Key Findings**

- In 2013-2014, 68 (±3) percent of York Region residents had dental insurance that covered all or part of their dental expenses, which is statistically similar to the 67 (±1) percent of Ontario residents who had dental insurance.
- A large majority of York Region residents have employer-sponsored dental insurance, as opposed to government-sponsored or private insurance (data not shown).
- The following groups of York Region residents were less likely to have dental insurance:
  - Residents aged 65 years and older compared to other age groups;
  - o Lower income group residents compared to middle and higher income groups; and
  - o Immigrants compared to non-immigrants.

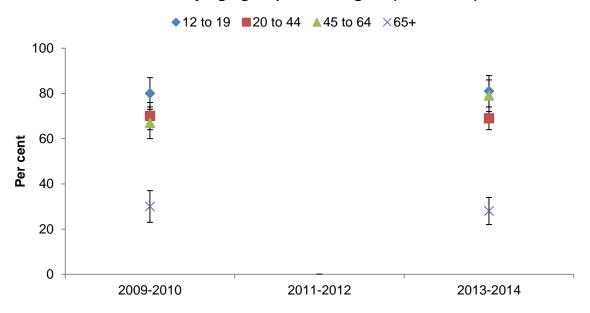
# Proportion of residents (12+ years) who have dental insurance in York Region and Ontario (2009-2014)



Data Source: Canadian Community Health Survey, 2009-2014, Statistics Canada, Ontario Share File, Ontario Ministry of Health and Long-Term Care.

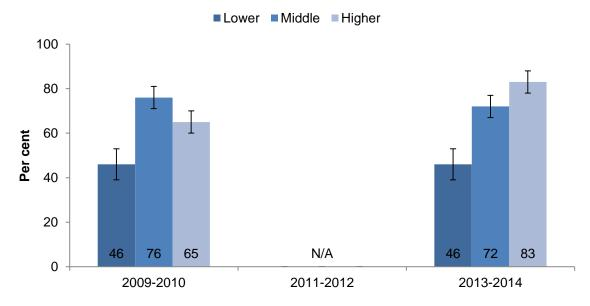


## Proportion of residents (12+ years) who have dental insurance by age group, York Region (2009-2014)



Data Source: Canadian Community Health Survey, 2009-2014, Statistics Canada, Ontario Share File, Ontario Ministry of Health and Long-Term Care.

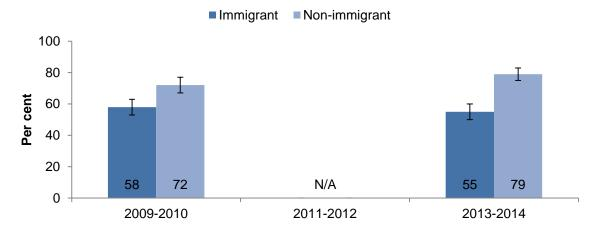
# Proportion of individuals (12+ years) who have dental insurance by income, York Region (2009-2014)



Data Source: Canadian Community Health Survey, 2009-2014, Statistics Canada, Ontario Share File, Ontario Ministry of Health and Long-Term Care.



### Proportion of individuals (12+ years) who have dental insurance by immigration status, York Region (2009-2014)



Data Source: Canadian Community Health Survey, 2009-2014, Statistics Canada, Ontario Share File, Ontario Ministry of Health and Long-Term Care.

#### **Limitations**

• The data used for this indicator are self-reported and may be subject to errors in recall, over or underreporting due to social desirability, and errors from proxy reporting.

**Data Source:** Canadian Community Health Survey, 2009-2014, Statistics Canada, Ontario Share File, Ontario Ministry of Health and Long-Term Care.

Relevant Time Period: 2009-2014; Data updates every two to four years

Last Revised: April 2016

#### **Data Notes:**

Symbol	Description
I and ±	Represents the 95% confidence interval, meaning 19 times out of 20 the results will fall into this range.
*	Represents high variability associated with the estimate. Interpret with caution.
**	Estimate not released, does not meet data release standards.
N/A	Data was not collected.

- Don't know' and 'refused' responses are excluded.
- Estimates are weighted to be representative of the population.
- Confidence intervals are reported as equal, though this is not always the case as the estimate approaches zero or 100%.

**Contact Information:** For more information please contact the Epidemiology and Research manager at 1-800-361-5653 extension 74507.

